# Nomura Funds Ireland plc Global Sustainable Equity Fund I USD

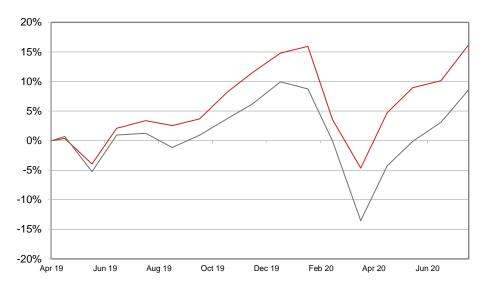
# **NOMURA**

31 July 2020

## **■ INVESTMENT OBJECTIVE**

To achieve long-term capital growth through investment in a relatively concentrated, actively managed portfolio of global equity securities issued by companies with a high overall positive impact on society.

# ■ CUMULATIVE PERFORMANCE (as at 31 July 2020)



— Global Sustainable Equity Fund I USD — Benchmark

# ■ ANNUALISED PERFORMANCE (as at 31 July 2020)

|           | Since launch | 1m    | 3m     | 1y     | Зу  | 5у  |
|-----------|--------------|-------|--------|--------|-----|-----|
| Fund      | 12.25%       | 5.46% | 10.90% | 12.33% | n/a | n/a |
| Benchmark | 6.53%        | 5.29% | 13.38% | 7.20%  | n/a | n/a |

## ■ DISCRETE PERFORMANCE (as at 30 June 2020)

|           | 1 year to 30/06/2020 | 1 year to<br>30/06/2019 | 1 year to 30/06/2018 | 1 year to<br>30/06/2017 | 1 year to 30/06/2016 |
|-----------|----------------------|-------------------------|----------------------|-------------------------|----------------------|
| Fund      | 7.88%                | n/a                     | n/a                  | n/a                     | n/a                  |
| Benchmark | 2.11%                | n/a                     | n/a                  | n/a                     | n/a                  |

Source: NAMUK. Fund and Index performance is shown in local currency, on a single price basis with income reinvested into the fund.

## **■ FUND FACTS**

| Fund Size         | 3.3m USD                    |
|-------------------|-----------------------------|
| Fund managers     | Alex Rowe, Tom Wildgoose    |
| Launch Date       | 15/04/2019                  |
| Base Currency     | US Dollar                   |
| Pricing Frequency | Daily                       |
| Sector            | Glbl Large-Cap Blend Equity |
| Benchmark         | MSCI All Countries World    |
| Domicile          | Ireland                     |

### ■ SHARE CLASS DETAILS

| ISIN Code            | IE00BJ1GXR76  |
|----------------------|---------------|
| Bloomberg Ticker     | NOMGSIU       |
| Minimum Initial Inv  | 1,000,000 USD |
| Minimum Further Inv  | 250,000 USD   |
| Initial Charge       | 0.00%         |
| Management Fee       | 0.60%         |
| Total Expense Ratio  | 1.00%         |
| Latest NAV per share | 116.13 USD    |
| Share Class Currency | USD           |
| Dividend Frequency   | n/a           |
| Dividend Pay dates   | n/a           |

### **■ TRADING DETAILS**

| Trading cutoff    | 13:00 GMT |
|-------------------|-----------|
| Trading frequency | Daily     |
| Valuation time    | 15:00 GMT |
| Settlement        | T+3       |

| ■ RISK                              |   |   |   |                                       |   |   |
|-------------------------------------|---|---|---|---------------------------------------|---|---|
| Typically lower rewards, lower risk |   |   |   | Typically higher rewards, higher risk |   |   |
|                                     |   |   |   |                                       |   |   |
| 1                                   | 2 | 3 | 4 | 5                                     | 6 | 7 |

The table demonstrates where the fund ranks in terms of its potential risk and reward. The higher the rank the greater the potential reward but the greater the risk of losing money. It is based on past data, may change over time and may not be a reliable indication of the future risk profile of the fund.

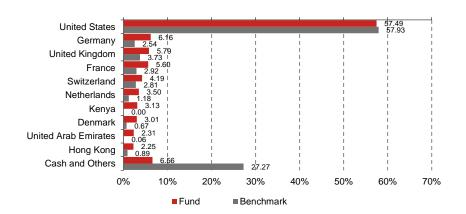
Past performance is not a guide to future performance. Market movements may cause the value of investments to go down as well as up and you may not get back the amount originally invested. This factsheet is aimed at professional investors only. It is not designed for and should not be used or relied upon by private investors. Morningstar Overall Ratings as at 31/07/2020. Copyright © 2018 Morningstar UK Limited. All Rights Reserved. Regarding Morningstar Ratings, the information contained herein: (1) is proprietary to Morningstar and/or its content providers;(2) may not be copied or distributed; and (3) is not warranted to be accurate, complete or timely. Neither Morningstar nor its content providers are responsible for any damages or losses arising from any use of this information.

# Nomura Funds Ireland plc Global Sustainable Equity Fund

# **NOMURA**

31 July 2020

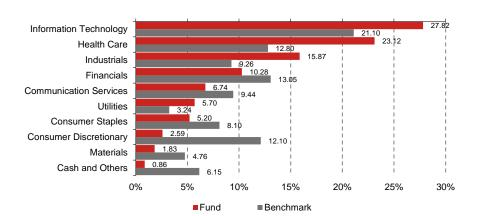
### GEOGRAPHIC BREAKDOWN



### TOP HOLDINGS

| PayPal Holdings Inc                | 4.78% |
|------------------------------------|-------|
| Apple Inc.                         | 4.29% |
| Johnson Controls International plc | 3.90% |
| Microsoft Corporation              | 3.74% |
| Pentair plc                        | 3.67% |
| Alphabet Inc. Class A              | 3.64% |
| Waters Corporation                 | 3.58% |
| Unilever NV                        | 3.53% |
| Allianz SE                         | 3.42% |
| Medtronic Plc                      | 3.41% |

### SECTOR BREAKDOWN



### PORTFOLIO CHARACTERISTICS

Number of Holdings 37

### CONTACT DETAILS

Email: info@nomura-asset.co.uk

Tel: +44 207 521 1747 www.nomura-asset.co.uk

### FUND MANAGERS



#### Alex Rowe

Alex Rowe is the lead portfolio manager. He has 8 years of investment experience and has been at Nomura since 2014.



### **Tom Wildgoose**

Tom Wildgoose is the co-manager. Tom has over 17 years of investment experience and has been at Nomura since 2007.

#### IMPORTANT INFORMATION

The fund is a sub-fund of Nomura Funds Ireland plc, which is authorised by the Central Bank of Ireland as an open-ended umbrella investment company with variable capital and segregated liability between its sub-funds, established as an undertaking for Collective Investment in Transferable Securities under the European Communities (Undertakings for Collective Investment in Transferable Securities) Regulations 2011. This document was prepared by Nomura Asset Management U.K. Ltd and is not intended for distribution to or use by any person or entity in any jurisdiction or country where such distribution or use would be contrary to law or regulation. The shares in the fund have not been and will not be offered for sale in the United States of America, its territories or possessions and all areas subject to its jurisdiction, or to United States Persons. This document is not intended in any way to indicate or guarantee future investment results as the value of investments may go down as well as up. Values may also be affected by exchange rate movements and investors may not get back the full amount originally invested. Before purchasing any investment fund or product, you should read the related prospectus and fund documentation, including full details of all the risks associated with it, to form your own assessment and judgement on whether this investment is suitable in light of your financial knowledge and experience, investment objectives and financial or tax situation and whether to obtain specific advice from an investment professional. The prospectus and Key Investor Information Document are available in English from the Nomura Asset Management U.K. Ltd website at www.nomura-asset.co.uk. Nomura Asset Management U.K. Ltd. is authorised and regulated by the Financial Conduct Authority. Portfolio data source: Nomura Asset Management U.K. Ltd.