Nomura Funds Ireland plc Global Sustainable Equity Fund

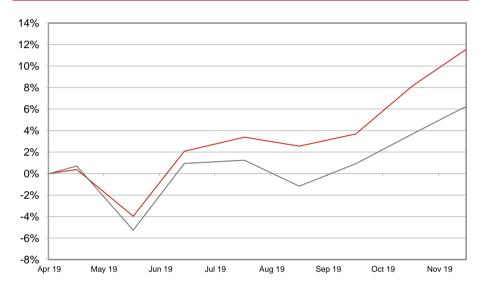
NOMURA

30 November 2019

■ INVESTMENT OBJECTIVE

To achieve long-term capital growth through investment in a relatively concentrated, actively managed portfolio of global equity securities issued by companies with a high overall positive impact on society.

■ CUMULATIVE PERFORMANCE (as at 30 November 2019)



Global Sustainable Equity Fund I USD Benchmark

ANNUALISED PERFORMANCE (as at 30 November 2019)

	Since launch	1m	3m	1y	Зу	5y
Fund	11.49%	3.08%	8.72%	n/a	n/a	n/a
Benchmark	6.21%	2.44%	7.46%	n/a	n/a	n/a

■ DISCRETE PERFORMANCE (as at 30 September 2019)

	1 year to 30/09/2019	1 year to 30/09/2018	1 year to 30/09/2017	1 year to 30/09/2016	1 year to 30/09/2015
Fund	n/a	n/a	n/a	n/a	n/a
Benchmark	n/a	n/a	n/a	n/a	n/a

Source: NAMUK. Fund and Index performance is shown in local currency, on a single price basis with income reinvested into the fund.

■ FUND FACTS

Fund Size	3.1m USD
Fund managers	Alex Rowe, Tom Wildgoose
Launch Date	15/04/2019
Base Currency	US Dollar
Pricing Frequency	Daily
Sector	Glbl Large-Cap Blend Equity
Benchmark	MSCI All Countries World
Domicile	Ireland

■ SHARE CLASS DETAILS

ISIN Code	IE00BJ1GXR76
Bloomberg Ticker	NOMGSIU
Minimum Initial Inv	1,000,000 USD
Minimum Further Inv	250,000 USD
Initial Charge	0.00%
Management Fee	0.75%
Total Expense Ratio	1.01%
Latest NAV per share	111.49 USD
Share Class Currency	USD
Dividend Frequency	n/a
Dividend Pay dates	n/a

■ TRADING DETAILS

Trading cutoff	13:00 GMT
Trading frequency	Daily
Valuation time	15:00 GMT
Settlement	T+4

■ RISK							
Typically lower rewards, lower risk				r	Typically higher rewards, higher risk		
←						\longrightarrow	
1	2	3	4	5	6	7	

The table demonstrates where the fund ranks in terms of its potential risk and reward. The higher the rank the greater the potential reward but the greater the risk of losing money. It is based on past data, may change over time and may not be a reliable indication of the future risk profile of the fund.

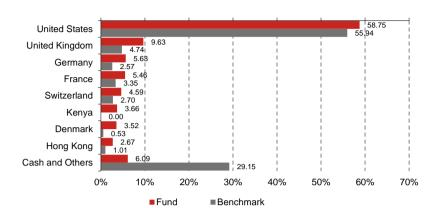
Past performance is not a guide to future performance. Market movements may cause the value of investments to go down as well as up and you may not get back the amount originally invested. This factsheet is aimed at professional investors only. It is not designed for and should not be used or relied upon by private investors. Morningstar Overall Ratings as at 30/11/2019. Copyright © 2018 Morningstar UK Limited. All Rights Reserved. Regarding Morningstar Ratings, the information contained herein: (1) is proprietary to Morningstar and/or its content providers;(2) may not be copied or distributed, and (3) is not warranted to be accurate, complete or timely. Neither Morningstar nor its content providers are responsible for any damages or losses arising from any use of this information.

Nomura Funds Ireland plc Global Sustainable Equity Fund

NOMURA

30 November 2019

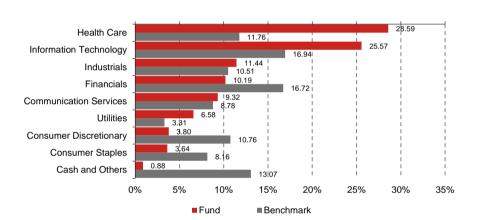
GEOGRAPHIC BREAKDOWN



■ TOP HOLDINGS Microsoft Corporation 3.99% Waters Corporation 3.86% Safaricom PLC 3.66%

Apple Inc. 3.50%

SECTOR BREAKDOWN



PORTFOLIO CHARACTERISTICS

Number of Holdings

Novo Nordisk A/S Class B

37

3.52%

CONTACT DETAILS

Email: info@nomura-asset.co.uk

Tel: +44 207 521 1747 www.nomura-asset.co.uk

FUND MANAGERS



Alex Rowe

Alex Rowe is the lead portfolio manager. He has 8 years of investment experience and has been at Nomura since 2014.



Tom Wildgoose

Tom Wildgoose is the co-manager. Tom has over 17 years of investment experience and has been at Nomura since 2007.

IMPORTANT INFORMATION

The fund is a sub-fund of Nomura Funds Ireland plc, which is authorised by the Central Bank of Ireland as an open-ended umbrella investment company with variable capital and segregated liability between its sub-funds, established as an undertaking for Collective Investment in Transferable Securities under the European Communities (Undertakings for Collective Investment in Transferable Securities). Regulations 2011. This document was prepared by Nomura Asset Management U.K. Ltd and is not intended for distribution to or use by any person or entity in any jurisdiction or country where such distribution or use would be contrary to law or regulation. The shares in the fund have not been and will not be offered for sale in the United States of America, its territories or possessions and all areas subject to its jurisdiction, or to United States Persons. This document is not intended in any way to indicate or guarantee future investment results as the value of investments may go down as well as up. Values may also be affected by exchange rate movements and investors may not get back the full amount originally invested. Before purchasing any investment fund or product, you should read the related prospectus and fund documentation, including full details of all the risks associated with it, to form your own assessment and judgement on whether this investment is suitable in light of your financial knowledge and experience, investment objectives and financial or tax situation and whether to obtain specific advice from an investment professional. The prospectus and key Investor Information Document are available in English from the Nomura Asset Management U.K. Ltd website at www.nomura-asset.co.uk. Nomura Asset Management U.K. Ltd. is authorised and regulated by the Financial Conduct Authority. Portfolio data source: Nomura Asset Management U.K. Ltd.